## BIVAR

#### **SMTL6-BWC**

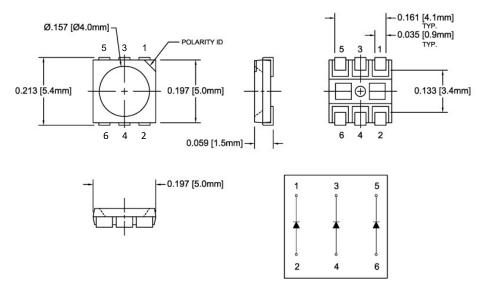
- ◆ Industry Standard PLCC6 Package
- ◆ Low Profile Package
- ♦ High Luminous Intensity
- ♦ Wide Viewing Angle
- ♦ High Power Efficiency




Bivar SMTL6 LED is offered in an industry standard PLCC6 package with high luminous intensity and wide viewing angles. The miniature package is ideal for small scale applications such as illumination, general indication, and backlighting. Low power consumption and excellent long life reliability are suitable for battery powered equipment. The flexible three chip design allows for a wide variety of lighting options where the chips can be individually driven or in combinations. Bivar SMTL6 LED is packaged in standard tape and reels for pick and place assemblies.

Part Number	Material	Emitted Color	Lumen Typ. mcd	Lens Color	Viewing Angle	
SMTL6-BWC	InGaN	Blue	1350	Water Clear	140°	

#### **Outline Dimensions**





#### **Outline Drawings Notes:**

- 1. All dimensions are in inches [millimeters].
- 2. Standard tolerance: ±0.010" unless otherwise noted.







Bivar reserves the right to make changes at any time without notice



### **Absolute Maximum Ratings**

 $T_A = 25$ °C unless otherwise noted

Power Dissipation	100 mW
Continuous Forward Current	75 mA
Peak Forward Current <sup>1</sup>	100 mA
Electrostatic Discharge Classification (HBM)	2000 V
Reverse Voltage	5 V
Derating Linear from 25°C	0.4 mA/°C
Operating Temperature Range	-30 - +85°C
Storage Temperature Range	-40 - +90°C
Lead Soldering Temperature ( 3 mm from the base of the epoxy bulb ) <sup>2</sup>	250°C

Notes: 1. 10% Duty Cycle, Pulse Width ≤ 0.1 msec. 2. Solder time less than 4 seconds at temperature extreme.

### **Electrical / Optical Characteristics**

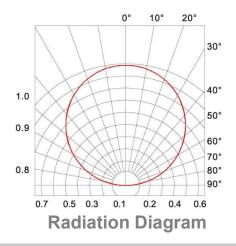
 $T_A = 25^{\circ}C \& I_F = 60 \text{ mA}$  unless otherwise noted

Part Number		orwai Itage	-	Recommend Forward Current (mA)		Reverse Current (µA)	Dominant Wavelength (nm) <sup>2</sup>		Luminous Intensity Iv (mcd) <sup>3</sup>			Viewing Angle 2 Θ ½ (deg)		
	MIN	TYP	MAX	MIN	TYP	MAX	MAX	MIN	TYP	MAX	MIN	TYP	MAX	TYP
SMTL6-BWC	2.8	/	3.4	/	60	/	10	464	/	473	1000	/	1400	140

Notes: 1. Tolerance of forward voltage: ±0.05V.

#### **Directivity Radiation**

T<sub>A</sub> = 25°C unless otherwise noted



Bivar reserves the right to make changes at any time without notice

<sup>2.</sup> Tolerance of dominant wavelength: ±1.0nm.

<sup>3.</sup> Tolerance of luminous intensity: ±15%



## **Typical Electrical / Optical Characteristics**

T<sub>A</sub> = 25°C unless otherwise noted

Relative Spectrum Emission  $I_{rel} = f(I)$ ,  $T_A = 25$ °C ,  $I_F = 60$  mA V(I) = Standard eye response curve

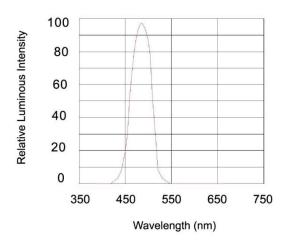


Fig.1 Relative Luminous Intensity vs. Wavelength

Forward Current  $I_F = f (V_F)$  $T_A = 25$ °C

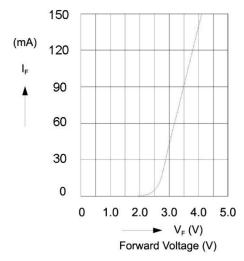


Fig.2 Forward Current vs. Forward Voltage

Relative Luminous Intensity  $I_V/I_V$  (60 mA) = f ( $I_F$ )  $T_A = 25$ °C

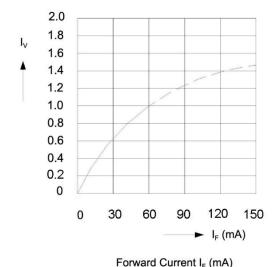
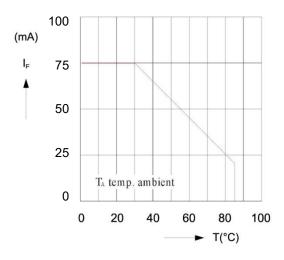


Fig.3 Relative Luminous Intensity vs. Forward Current

Ambient Temperature vs. Allowable Forward Current

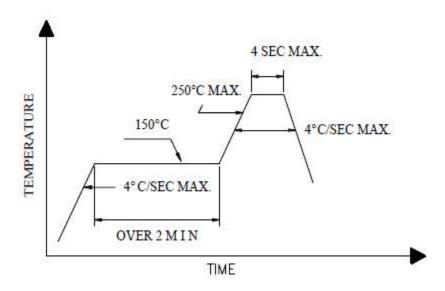


Ambient Temperature T<sub>A</sub> (°C)

Fig.4 Forward Current vs. Ambient Temperature



### **Recommended Soldering Conditions**



#### **Soldering Iron**

- 1. Temperature at tip of iron: 300 °C Max. (25W Max.)
- 2. Soldering time: 3 sec ± 1.

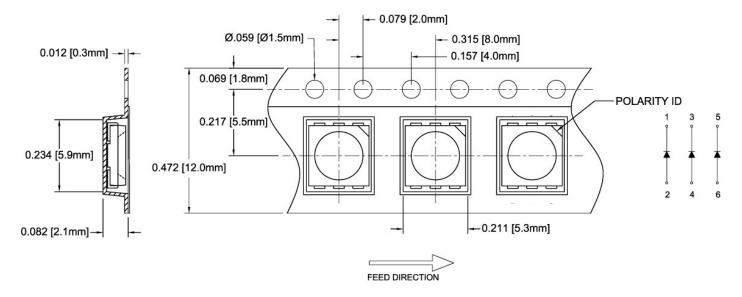


#### **Storage**

- 1. The storage temperature and R.H. are 5 °C ~30 °C, R.H. 60% Max.
- 2. Once the package is opened, the products should be used within 24 hrs. Otherwise, they should be kept in a dampproof box with a desiccating agent.
- 3. It is recommended to bake at 70 ℃ ± 3 ℃ for 48 hrs before soldering them after the package is unsealed for 24 hrs.

## Tape and Reel Dimensions

Note: 1000 pcs/Reel

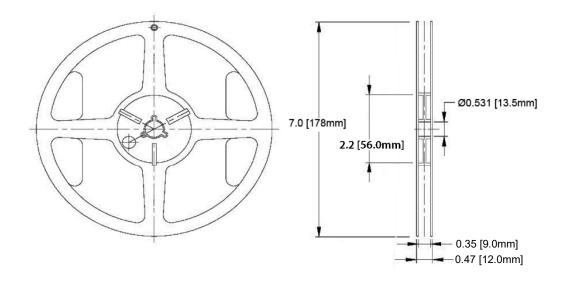


#### **Outline Drawings Notes:**

- 1. All dimensions are in inches [millimeters].
- 2. Standard tolerance: ±0.010" unless otherwise noted.

Bivar reserves the right to make changes at any time without notice.





#### **Outline Drawings Notes:**

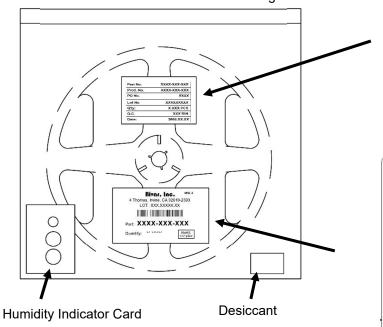
- 1. All dimensions are in inches [millimeters].
- 2. Standard tolerance unless otherwise noted: X.XXX ± 0.010"

 $X.X \pm 0.1"$ 

#### Packaging and Labeling Plan

Note: 1 Reel / Bag

Sealed ESD and Moisture Barrier Bag



XXXX-XXX-XXX				
XXXX-XXX-XXX				
xxxx				
XXXXXXXX				
X.XXX PCS				
XXX BIN				
2008.XX.XX				

Internal Quality Control Label

#### Bivar. Inc.

MSL4

4 Thomas, Irvine, CA 92618-2593 LOT: XXX.XXXXX.XX



Part: XXXX-XXX

Quantity: X.XXX

**RoHS** Compliant

Bivar Standard Packaging Label